

Supertrends. Pushing for change.



From societal trends to investor impact.



Supertrends. Pushing for change.

From societal trends to investor impact.



Supertrends microsite

Find out more: credit-suisse.com/ supertrends

Supertrends. Pushing for change.

Our normal way of life has ground to a halt because of the coronavirus disease (COVID-19) pandemic. This also holds true for the economy, as governments have shut down economies to contain the spread of COVID-19 and help their health systems cope with the sudden surge in critically ill patients.

This crisis is challenging existing systems and structures, sowing the seeds for further change ahead as we uncover limitations in how we learn, work, and live. Going forward, citizens, businesses, and governments will need to reconsider the balance between the urban and the rural, between cost-consciousness and investing for the future, and between a remote and centralized workforce. And when we look back, the 2020 coronavirus outbreak will likely be viewed as a turning point in our lives and thinking.





Some of the answers can be found within our Supertrends themes. The "Technology at the service of humans" Supertrend, for example, is particularly well-placed as it touches upon the type of flexibility suddenly required in terms of living and working that people around the world are now experiencing. Governments and companies will need to carry out large-scale upgrades to infrastructure.

The outbreak is also having an impact in terms of carbon and nitrogen dioxide emissions, as they decline in cities and industrial areas across Asia and Europe compared with the prior year. This development underscores the link between human activity and climate change, and could precipitate the decarbonization of economic growth going forward. Our new Supertrend "Climate change – Decarbonizing the economy" focuses on companies that should benefit from the transformation in energy, transportation, and agriculture in coming years.

As our Supertrends continue to evolve with the changing world around us, we believe that they remain compelling investment themes for today and the future.

Michael Strobaek

Global Chief Investment Officer Credit Suisse Nannette Hechler-Favd'herbe

Global Head of Economics & Research Credit Suisse

Table of contents

Anxious societies – Inclusive capitalism

by Reto Hess

Infrastructure – Closing the gap

by Jens Zimmermann

Technology at the service of humans

by **Uwe Neumann**

- 4 Foreword
- 10 Supertrends. From societal trends to investor impact.
- **16** Anxious societies
- **19** Affordability
- **22** Employment
- **22** Personal security

- **26** Infrastructure
- **29** Transport
- 30 Energy and water
- **33** Smart cities
- **34** Telecom infrastructure
- **36** Technology
- 38 Digitalization
- **40** Artificial intelligence
- 41 Virtual reality
- **42** Industry 4.0
- 45 Healthtech



Reto Hess Head of Single Security Research, Equity & Industrials



Jens Zimmermann Senior Equity Analyst, Energy & Utilities



Uwe NeumannSenior Equity Analyst,
Technology & Telecom

Table of contents

Silver economy – Investing for population aging

by Lorenzo Biasio

Millennials' values by Julie Saussier

Climate change – Decarbonizing the economy

by **Daniel Rupli**

- **48** Silver economy
- **51** Therapeutics and devices
- **54** Care and facilities
- **55** Health and life insurance
- **56** Senior consumer choices
- **58** Millennials
- **60** Sustainable business and investments
- **62** Digital natives
- 64 Fun, health and leisure
- **68** Climate change
- **73** Carbon-free electricity
- **74** Sustainable transport
- **75** Oil and gas transition pioneers
- **76** Agriculture and food
- **80** References
- 82 Disclaimer
- **87** Imprint



Lorenzo Biasio Senior Equity Analyst, Healthcare



Julie Saussier Senior Equity Analyst, Consumer Goods



Daniel RupliHead of Single Security Research,
Equity & Credit

Supertrends. From societal trends to investor impact.



Daniel RupliHead of Single Security Research, Equity & Credit Credit Suisse

When we introduced our Supertrends three years ago as our framework for high-conviction long-term thematic equity investing, we focused on multi-year societal trends that we believed would lead to fast-growing business opportunities. We expected the stocks of the related companies to outperform as a result, which has turned out to be the case.

We believe that all five of our initially identified Supertrends remain highly relevant. That said, the key societal, political, economic and environmental issues they touch upon are in continuous flux, which requires us to reassess and adapt some of our Supertrends as we go.

Addressing inequality

Take our "Angry societies – Multipolar world" Supertrend: popular discontent, which initially triggered a reaction to protect national self-interests, is still very high around the world. We are keeping track of whether anger is receding or increasing with the help of a new index that we created. While it is ebbing in some countries, it is rising in an increasing number of others. It is therefore still likely to influence political decisions, and, in turn, economic policy and business trends.

We find that popular frustration is focused more clearly on issues at home, in particular inequalities, rather than on perceived outside threats and a move toward protectionism. The coronavirus pandemic has, if anything, shown that the real emerging threats are global and require multilateral cooperation, as well as individual protection. Anger has now ceded to anxiety.

Effective (and profitable) responses to the key pain points of citizens around the world, including affordable and accessible housing, education and healthcare, individual and public safety, individual old-age funding, and access to jobs in spite of an ever faster changing labor market will overshadow many other public priorities for years to come. In response, we are closing our "National champions and brands" subtheme and instead focus this Supertrend on companies that are bringing solutions to the challenges listed above. We believe there is room and support for a mix of public and private efforts in these areas, as few governments have the means to finance such efforts and companies take their share of social responsibility. We evolve our socio-politically oriented Supertrend now toward what we believe will be the next one: "Anxious societies – Inclusive capitalism."

Protectionism has of course not disappeared. Investors will be closely watching relations between the USA and China once the coronavirus disease (COVID-19) pandemic is overcome: it will be an undoubtedly long and complicated process. Another important milestone ahead (post the coronavirus outbreak): the UK will initiate a long list of trade agreement procedures following its departure from the European Union (EU). This may well provide an opportunity to mobilize broader international support to reform the World Trade Organization (WTO) and make a fresh start. Furthermore, while the growth limitations of a world without the free flow of trade and people have been made clear during the COVID-19 crisis, companies will also likely rethink globalization and bring some production closer to home again.

Supertrends – From societal trends to investor impact.

Silver is gold

The "Silver economy – Investing for population aging" Supertrend, our most defensive theme, remains on track. The aging population is a well understood phenomenon by now and likely to continue to drive business opportunities and investment performance for many years to come.

Nevertheless, population aging will in particular unfold in emerging markets (EMs) at a speed not yet realized by most. Two-thirds of the incremental number of seniors will be living in Asia by 2050, dwarfing the contribution of any other world region, whereas the region is still underserved by international comparison in health services, according to the United Nations.

As we believe that the EM consumer can be better understood from a demographic perspective, we are moving the EM subtheme from "Anxious societies" into the "Silver economy" and the "Millennials' values" Supertrends. Just like their older EM counterparts in the "Silver economy," the young EM consumers in our "Millennials' values" Supertrend will drive consumption tastes and trends around the world in coming years.

Tipping point for climate change

Further changes are afoot for the "Millennials' values" Supertrends. The Millennials and Generation Z cohorts have pushed for and driven forward a more sustainable way of doing business. So much so that we believe a tipping point has been reached with respect to the responses of broader society including governments, consumers and companies to climate change. We hence introduced a new sixth Supertrend: "Climate change – Decarbonizing the economy."

Anthropogenic (man-made) greenhouse gas emissions (GHG), i.e. carbon dioxide (CO₂) and methane, are the main contributor to global warming, and experts forecast a material increase in the incidence of severe floods, droughts, fires and storms the greater the warming is. Under the 2015 Paris Agreement, countries agreed that emissions needed "to peak as soon as possible" and said they would follow up with reductions in order to achieve carbon neutrality (balance between emissions and removals) between 2050 and 2100.

In response, citizens and consumers will continue to adjust their behavior, which, combined with new climate-related legislation and incentives, is forcing companies to reconsider the way they conduct business. We believe there is an investment case to be made around the companies that contribute most effectively to the transition to a less carbon-intensive world economy. The recent economic shutdown caused by the COVID-19 outbreak has reduced man-made GHG emissions substantially in certain regions, which clearly signals what could be achieved in the future. The key sectors that our "Climate change" Supertrend focuses on are power generation and fossil energy sources, transportation, and agriculture/food production, as these are responsible for the bulk of man-made carbon emissions.

Change brings opportunity

In terms of our "Infrastructure – Closing the gap" Supertrend, we believe that infrastructure spending is on the verge of a boom phase. Gaps are everywhere as old economies struggle to address both existing as well as new needs. At the same time, new economies continue to urbanize at a fast pace. The expectation of lower (and sometimes even negative) interest rates for an extended period should provide the right incentive for investment and be a tailwind for this theme.

As climate change concerns have now attracted broad public attention, we expect powerful regulatory and political catalysts to add further momentum to this theme. The sustainability angle should, in particular, gain more traction within the "Transport" and "Energy and water" infrastructure subthemes. We have therefore decided to pull these together in a refreshed "Smart cities" subtheme, which combines transport, energy and water, and telecom infrastructure with data-driven technology in cities. We expect the latter to strengthen the need to ensure public health security.

Speaking of technology, ongoing innovation as well as the challenges uncovered by the coronavirus crisis continue to make technology a compelling sector for investors. We still believe that the drivers for this investment theme – in terms of demand as well as technological progress – remain powerful and firms within our areas of focus in the "Technology at the service of humans" Supertrend should benefit in coming years. For example, edge computing is opening new frontiers to digitalization and its related applications.

Finally, coming back to our "Millennials' values" Supertrend, we retain our strong responsible consumption and environmental, social and governance (ESG) focus. With health also at the top of the Millennials' agenda, we are witnessing the rise of healthy, sustainable food: the planetary diet. Hence, we incorporate the topic, along with the transition to a circular economy, into our "Millennials' values" Supertrend.

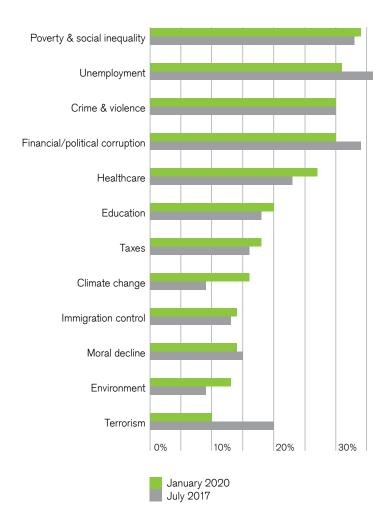
We hope you will enjoy reading this publication. Beyond the pursuit of financial goals, we continue to believe that the Supertrends provide a sound way for investors to also make a positive societal impact with listed equity investments through a highly focused thematic approach with societal needs and trends at the core.

Anxious societies

At the time of the launch of the "Angry societies" Supertrend a few years ago, a disgruntled middle class was shaking up politics in many developed countries, leading to the rise of political populism and protectionism in an increasingly multipolar world. Three years later, anger is ceding to anxiety. Faced with the coronavirus pandemic, governments and companies are facing a unique time of social responsibility. Investors can and will play an increasing role in enabling solutions that address the key concerns of citizens around the world, including inequality, rapidly changing work environments, old age funding, housing affordability, healthcare and education. Now is the time for inclusive capitalism.



What worries the world



Source Ipsos Public Affairs, What Worries The World, January 2020 (interviews conducted between 20 December 2019 and 3 January 2020, international sample of 19,508 adults, Ipsos Online Panel system).

Affordability

Times are tight

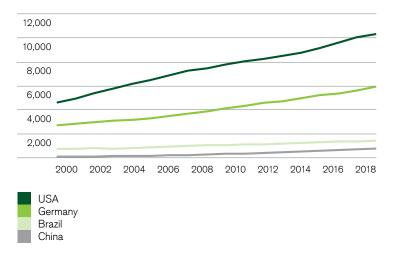
In January 2020, poverty and social inequality, as well as unemployment topped the list of people's worries, followed by crime and violence, financial/political corruption and healthcare, according to Ipsos Public Affairs. The coronavirus pandemic is likely to have shifted up public health and job security as the world struggles with containment of the virus and its broad-based economic implications. The core of the anxiety of middle-class families lies in the rising cost of living. In the most recent Credit Suisse Progress Barometer, which surveyed more than 16,000 people in 16 countries, 71% of the surveyed participants agreed that only a small minority gets richer while the majority does not benefit ¹.

According to the Credit Suisse Anxiety Index, which tracks whether the level of societal discontent is rising or falling, popular discontent continues on average to rise in the six countries included in the index, especially in Germany and China, and more recently in France. The index reflects changes in specific socioeconomic, equally weighted indicators that are often the target of protests and rage when popular anxieties are not addressed. These include the crime rate, corruption, housing prices, healthcare costs, inequality (measured by gross domestic product [GDP] per capita), as well as social progress (measured by life expectancy at birth). Macroeconomic policies will continue to support the economy through fiscal and monetary tools, as we have seen in the economic crisis triggered by the measures to contain the coronavirus pandemic. However, elected governments will also likely focus on providing solutions through a mix of public and private efforts. As high levels of public debt may constrain government spending, investors will play an increasingly important role in such efforts. Key areas include solutions that make housing, education and healthcare more affordable, that ensure individual old-age funding, and that enable employment amid a fast-changing labor market.

21

The healthcare challenge

Healthcare costs since 2000 for selected countries (per capita in purchasing power parity [PPP] terms)



Source The Global Health Observatory, World Health Organization, Credit Suisse

Housing becomes a burden

According to the Organization for Economic Co-operation and Development (OECD), a couple today with two children and a median income must pay 10.2 years' worth of their annual income to buy a 60 square-meter flat in a capital or financial center, compared to 6.8 years in 1985 ². Increasing housing costs are becoming an ever bigger burden for many households.

A recent World Economic Forum (WEF) Insight Report, Making Affordable Housing a Reality in Cities, summarized various measures to lower housing costs, including land-use strategies such as transit-oriented development or measures to fund affordable housing, such as tax incentives or government-guaranteed bonds³. Innovation in construction techniques such as 3D-printed homes or digital tools such as building information modeling (BIM) could also lower costs.

Taming healthcare costs

Healthcare coverage and costs will become an even bigger focus than before. According to the World Health Organization (WHO), global health spending reached 10% of GDP in 2017 ⁴. With growth of 3.9% in real terms, according to WHO, health spending is exceeding global GDP growth ⁵.

There are various possible approaches to lower healthcare costs. One is the use of cheaper alternatives of innovative products such as generics or biosimilars. According to the US Food & Drug Administration (FDA), generic drugs cost, on average, 80%–85% less in the USA than brand-name products ⁶. Technology also offers opportunities to reduce healthcare costs. According to a McKinsey & Company report in 2019, innovation in technology could enable USD 350–410 billion in annual value by 2025 ⁷. We believe this will be catalyzed by the current public health crisis.

Pensions under pressure

The risk to future pension benefits is another area of concern. An aging population and lower interest rates are putting many public and private pension schemes under pressure. According to a G30 report, Fixing the Pensions Crisis, the global lifetime financial security gap is forecast to widen to USD 15.8 trillion by 2050 from USD 1.1 trillion in 2017 ⁸. The pension issue must be solved – the sooner, the better. The most acute problem is funding retirees without excessively penalizing younger generations. A mix of measures that amount to nothing short of a complete rethinking of the lifecycle as we know it will be necessary to respond to these challenges. This will likely include prolonging workers' time in the active workforce through more individual work-life models, reforming the pension system by attributing greater weight to individual savings, and potentially more widespread individual management of retirement funds.

Employment

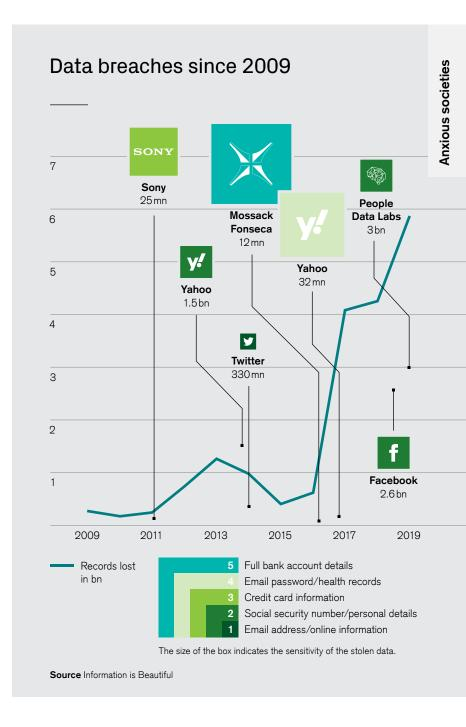
A fit workforce

The world of work is changing rapidly. Technological progress and climate change are going to render millions of jobs obsolete while simultaneously creating new opportunities, albeit with a radically different skill set, while pandemics require increased work flexibility. According to a McKinsey & Company report from 2017, automation could displace between 400 million and 800 million people by 2030, forcing them to look for new jobs 9. Similarly, the International Labour Organization (ILO) estimates that while efforts to achieve energy sustainability will lead to the loss of 6 million jobs, another 24 million jobs will be created ¹⁰. According to the ILO, increased investment in people's capabilities is one of the "three pillars of action," which in combination would drive growth, equity and sustainability for future generations 11. A crucial step in that direction is the endorsement of lifelong learning, with a focus on skilling, reskilling and upskilling amid the so-called Fourth Industrial Revolution. In addition, the coronavirus pandemic may have long-lasting effects on labor markets.

Personal security

Displaced populations and pandemics

The geopolitical landscape remains unstable. Conflicts and political and economic unrest have displaced some 70.8 million people worldwide, according to the United Nations Refugee Agency ¹². While geopolitical risks should not be underestimated, everyday challenges pose greater pain points for people. For example, a pandemic risk was not in the public eye until the recent outbreak of the novel coronavirus in China and its subsequent spread around the world. Disease amplifiers such as population growth, urbanization, or increased international travel increase the global risk, according to the 2019 report of the Global Preparedness Monitoring Board (GPMB) ¹³. The GPMB suggests various actions to improve preparedness, such as investments in innovative vaccine technology and therapeutics.



Within the security subtheme, cyber security remains our key topic. After public outrage about data breaches and the misuse of data, governments are beginning to take action. The California Consumer Privacy Act (CCPA), which contains new consumer rights related to the access, deletion and sharing of personal information, became effective at the beginning of this year ¹⁴. Despite such regulatory efforts, the number of data breaches continues to increase, offering a lot of potential for companies selling end-to-end solutions, as well as specialized next-generation security software companies.

44


Anger is ceding to anxiety. Faced with the coronavirus pandemic, governments and companies are facing a unique time of social responsibility.

Takeaways: Ones to watch

- Companies providing solutions to lower costs of basic needs, such as healthcare and housing. This includes innovative and individualized products/services that are better aligned with personal needs, as well as the adoption of new technologies or materials.
- Companies providing reskilling and upskilling as skill requirements radically change. Furthermore, companies that continuously upskill their workforce have improved talent sourcing and retention, and increased productivity.
- Companies helping to improve safety and security of citizens. With ever-increasing data gathering, cyber security remains a key risk.

Infrastructure

Infrastructure stocks tend to offer solid dividend yields, which lends them appeal as investors struggle to generate returns amid low or even negative interest rates in many parts of the world. This low or negative interest rate environment, which aids the approval process for new projects, should remain a tailwind for the "Infrastructure - Closing the gap" Supertrend in the months ahead. Separately, climate change concerns are creating powerful regulatory and political catalysts within the infrastructure space. Finally, our new subtheme "Smart cities" focuses on the infrastructure challenges facing fast-growing urban centers, including new challenges revealed during the coronavirus pandemic.



Listed infrastructure: The "It" asset class

Listed infrastructure is a young but fast-growing asset class. Based on estimates from the Global Listed Infrastructure Organization (GLIO), assets under management (AuM) for listed infrastructure funds have swelled to an estimated USD 108 billion in 2019 from USD 17 billion in 2010. At the same time, the total number of global listed infrastructure funds has more than doubled to about 60 from 25. GLIO projects that AuM could triple again and surpass USD 300 billion over the next ten years ¹.

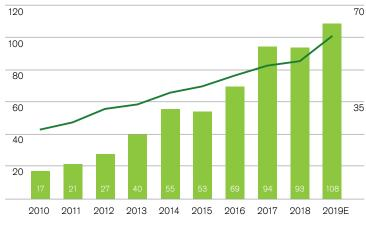
In the past, investing in infrastructure assets was only accessible to the private equity sector: institutional investors bought these physical assets directly in order to gain access to stable cash flow streams. In recent years, the supply of available infrastructure assets has become more limited so fewer assets are chased by a growing number of private equity funds. As transaction prices for infrastructure assets increase, lofty valuations present the main challenge for private equity infrastructure managers looking to deploy raised capital.

Listed infrastructure companies operate existing infrastructure assets (toll roads, airports, etc.). When investors (i.e. listed infrastructure funds) buy the shares of listed infrastructure companies, they acquire existing infrastructure assets with ongoing cash flow streams.

Accordingly, listed infrastructure companies have become an attractive asset class for the growing number of listed infrastructure funds, as well as for private equity funds that are looking for opportunities to deploy their capital. As a lot of "dry powder" (i.e. raised but not spent capital) from private equity funds is waiting to be invested in infrastructure assets, listed infrastructure companies can offer a short-term deployment of this capital or even become an attractive long-term investment alternative to physical infrastructure assets ².

Young but fast-growing

Assets under management of listed infrastructure funds



Total AUM (USD bn, left-side axis)

Total number of GLI managers (right-side axis)

Source Global Listed Infrastructure Organization

Transport

Build to boost

A confluence of factors, including slowing GDP growth, aging transport systems and climate change concerns continue to drive transport infrastructure investments around the globe.

Mexico, for example, announced a USD 43 billion infrastructure program to kick-start its economy after it slipped into a technical recession in 2019. The goal is to deliver annual GDP growth of more than 4% between 2020 and 2024 from 147 infrastructure projects, many of which are in the transportation sector, and to raise the share of investments in Mexico's GDP to 24% from 20.5% currently³.

The Philippines has launched a USD 177 billion infrastructure program called "Build, Build, Build" to raise spending to 7% of GDP by 2022 from 2.6% in 2015. This is in response to its considerable traffic problem: the World Economic Forum ranks the country's quality of transport infrastructure at 102 out of 141 countries ⁴. The capital city, Manila, ranked second out of 416 cities in the TomTom Traffic Index 2019, which measures urban congestion. According to the TomTom Index, people are losing 10 days and 17 hours each year due to traffic during rush hour. The government aims to cut the two million cars that move every day through Manila's main traffic artery by a third ⁵.

Germany is also trying to revive its slowing economy with the biggest modernization program (EUR 86 billion over 10 years) in the 180-year history of its railway system. Increasing the number of long-distance train travelers to 260 million by 2030 from 148 million in 2018 should also support the government's climate goal to "dramatically" cut CO₂ emissions.

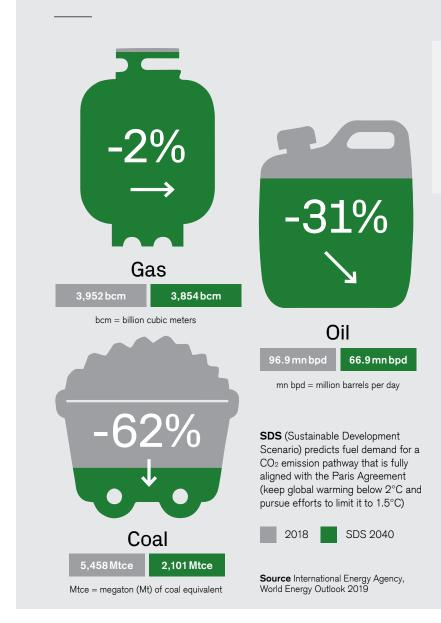
Energy and water

Brace for change

Climate change, coupled with a growing world population, is forcing urgent changes in terms of power generation and water supply on governments around the world. The International Energy Agency (IEA) projects in its 2019 World Energy Outlook that the fuel mix in power generation has to change drastically under its Sustainable Development Scenario (SDS), which aims to limit global warming to 1.5°C by the end of the century. Under the SDS, more than 40% of global electricity supply will need to come from solar and wind by 2040 in order to cut carbon emissions meaningfully. Electricity generation capacity for wind and solar will therefore need to increase more than seven-fold to reach that goal, according to our calculations ⁶.

This requires a rapid build-out of power generation infrastructure for wind and solar energy. Furthermore, transmission grids need to be upgraded because the share of intermittent electricity supply from renewable energy sources will have to grow exponentially. Utility companies will benefit from this energy transition because

Coal, oil and gas demand forecasts



they have a large share of renewable energy in their generation mix and are growing their asset base through grid investments in their regulated distribution businesses.

Natural gas remains an important bridge fuel because it is cleaner than other fossil fuels (oil and coal). Accordingly, under the SDS, demand for natural gas will plateau between 2020 and 2030 and then start to decline gradually until 2040 (just a 2% drop from 2018 levels). Operators of natural gas infrastructure, including gas pipelines or liquefied natural gas terminals, will continue to benefit from stable gas demand going forward, even under the SDS. Nevertheless, gas pipeline operators still have to cut carbon emissions or face losing access to financing for new gas pipeline projects.

Other fossil fuels face a different fate. Coal demand would need to drop by 62% from 2018 until 2040, while oil demand would need to fall by 31% (around 30 million barrels per day) through 2040 to meet the 1.5°C global warming target under the SDS.

Zero-carbon nuclear energy also remains a key bridge fuel under the SDS, albeit less important than natural gas. The IEA projects that the share of nuclear energy in global electricity production will remain fairly stable at 11% through 2040 compared to 10% in 2018.

Access to clean water is another significant challenge that many countries will have to manage carefully. Water demand could grow by another 20% to 30% through 2050, according to the United Nations (UN) World Water Development Report 2019. As a result, the UN predicts that up to 5.7 billion people, mostly in Asia, could live in areas with potential water scarcity at least one month per year by 2050. One risk related to water scarcity is lower economic growth, with the World Bank estimating that this issue could wipe 6% off GDP by 2050 for some regions, including the Middle East and Africa as it affects health, income and agriculture. Another risk is that climate change could drive increased migration within countries, with a potential 140 million people on the move by 2050, according to the World Bank. The OECD estimates that there needs to be USD 13.6 trillion in water infrastructure investments between 2016 and 2030 to address water scarcity.

Smart cities

Smart cities, steep learning curve

The UN projects that the share of the world's population living in urban areas will increase to almost 68% by 2050 from 55% currently. This rapid urbanization increases the risk of climate change and traffic congestion in large cities. Heat waves – increasingly a reality due to climate change – are worse in large cities where skyscrapers, cars and paved roads trap the heat. Additionally, mega cities face unique challenges in managing pandemics, as the world has recently experienced.

Cities must therefore become smarter if they want to manage effectively urban growth and the challenges that come with it, including public health. Around the world, city planners and residents use data-driven technologies, such as the Internet of Things (IoT) and artificial intelligence (AI), to improve traffic flows, building design as well as waste and water systems in "smart cities." Yet there remain many hurdles for smart cities to overcome, including patchy data, funding, data storage and concerns about privacy, according to a blog by Scientific American.

Smart transport and mobility solutions can reduce traffic congestion and improve connectivity. They can also spur economic growth by providing reliable access to cities and creating so-called agglomeration economies. In France, the "Grand Paris Express" rail project will improve connections between the suburbs and developing neighborhoods in Paris and the city's business districts, research centers and airports by 2035. For example, it will take just 15 minutes – instead of 66 minutes – for a researcher to travel from the Orly airport to the Paris Saclay University Campus, according to the Grand Paris Express website.

Smart water infrastructure focuses on automated pollution and leakage detection in order to minimize the loss of water. The US city of South Bend, Indiana, for example, uses IoT sensors in the sewer system to monitor water levels and redirect wastewater instead of letting it flow into the river. In Europe, the city of Cascais in Portugal uses underground recycling bins fitted with sensors that monitor waste levels and enable drivers to focus on collection routes where the bins are full, delivering both cost savings and reductions in carbon emissions. Smart buildings

use real-time data about occupancy and temperature conditions (e.g. lighting, security and heating) to optimize space and energy consumption. MarketsandMarkets estimates that the annual market for smart building technology will increase to USD 106 billion by 2024 from USD 61 billion in 2019.

Telecom infrastructure

Towering growth

Telecom tower companies offer an attractive growth component within a global infrastructure portfolio. Sustainable growth comes from the acquisition of new tower assets and from an increasing number of tenants per tower.

As telecom towers are not mission-critical assets for mobile network operators (MNO), they sell their tower assets to independent tower companies because it is more economical for an MNO to lease the tower access than to own the tower itself. This trend of MNOs monetizing their tower assets started in the USA, which drove the strong growth of listed US tower companies. The growth potential for European tower companies is huge because there are about 420,000 telecom towers in Europe – three times more than in the USA. However, network operators still own about 80% of these European towers, compared to only 16% in the USA, according to the GLIO⁸.


Accordingly, listed European tower companies could experience the same growth rates going forward as their US peers have registered over the past 15–20 years. Spain's Cellnex and Italy's INWIT have led this growth trend in Europe with several tower acquisitions over the past year. In addition, some network operators appear to be considering an initial public offering of their tower businesses to unlock shareholder value. In addition to expanding their portfolio of assets, tower companies can also increase the number of tenants per tower to grow their businesses.

Takeaways: Ones to watch

- Transport infrastructure operators of airports, toll roads and railways with regulated business models and inflation-indexed cost-plus-pricing formulas, which allow them to raise prices in order to pass rising inflation on to their customers.
- Utility companies with a growing share of renewables in their generation mix. This energy transition also requires smarter transmission lines (smart grids) and energy storage technology to keep electricity supply reliable when more power comes from renewables.
- Data-driven technology solution providers that help city planners and residents to manage the infrastructure challenges related to traffic flows, building design as well as waste and water systems in fast-growing urban centers.
- Companies that provide infrastructure equipment for the roll-out of the new fifth-generation (5G) telecom technology, such as data centers, telephone tower companies and equipment providers for 5G telecom assets.

Technology

There are many reasons why companies continue to invest in their digital transformation, such as adapting more quickly to changing customer needs, gaining operational efficiency, and boosting profitability. The coronavirus pandemic has uncovered many new reasons to further increase investment in digitalization. Increased mobility, automated real-time processes (edge computing), and at-home education and entertainment are just a few of them.



Digitalization

Moving to the edge

The digitalization trend remains strong. The proliferation of devices connected to the internet is expanding capabilities to collect, manage and analyze a fast-growing data flood. According to Intersect360 Research, IT companies such as Google, Amazon and Microsoft spent USD 57 billion on hyperscale infrastructure (e.g. cloud datacenters) in 2018, and the hyperscale market is expected to cross the USD 100 billion mark by 2023. These investments are a reflection of the huge value in analyzing data created from the data cloud in almost all areas of life and business. However, there is a growing need to increase not only the central cloud computing capacity, but also the local computing power close to the edge of a network, known as edge computing, in order to capture even more value from data. Compared to central cloud computing, edge computing can provide real-time local data analysis to devices with very low latency, along with context-awareness, and increased security and scalability. Edge computing complements cloud computing, particularly in a 5G network environment that offers low-latency data transmission rates. One large US telecom company posted in a blog earlier this year that 2020 would be an "epic year for the edge." Indeed, a large number of edge computing projects initiated by telecom operators are already on the way, as they aim to make the best use of 5G networks, according to the European 5G Observatory. Examples include small data centers, which can be placed at mobile towers or in large buildings to build out services, such as secure drone delivery networks, augmented reality (AR) gaming and marketing services, improved billing/material handling in self-checkout machines in stores, or to track real time the condition of patients in hospitals. According to McKinsey & Company, this new area of edge computing (including sensors, on-device firmware, storage and processors) could create more than USD 200 billion in hardware value in the next five to seven years. Edge computing is most attractive in areas such as travel, transportation, logistics, global energy and materials, the public sector, agriculture and utilities. It could further help in finding solutions to the challenges presented by climate change, energy consumption, water quality and shortages, and autonomous transport. This area should, therefore, benefit from government support as well.

Hardware value forecasts for different industries

% of total edge use cases	Industry	Hardware value 2025* (in USD bn)
24%	Travel, transport and logistics	35-43
9%	Cross-vertical	32-40
10%	Retail	20-28
1%	Media and entertainment	17-25
10%	Public sector and utilities	16-24
13%	Global energy and materials	9-17
10%	Advanced industries	5-13
10%	Healthcare	5-13
6%	Infrastructure	4-11
	Others	7-23

Hardware value includes opportunity across the tech stack and for a use case across the value chain.

Source McKinsey study "What edge computing means for hardware companies" (November 2018)

Artificial intelligence

Real-world applications

Artificial intelligence (AI) has grown substantially in the last couple of years, and is finding its way into real-world applications. According to McKinsey's Global AI Survey, 58% of respondents reported that their organizations have embedded at least one AI capability into a process or product in at least one function or business unit. That was up from 47% in 2018, which shows a steady increase in AI adoption. IDC estimates that global spending on AI systems will increase to USD 98 billion in 2023 from USD 38 billion in 2018. Additionally, a surge in Internet of Things (IoT) devices and the proliferation of edge computing will push AI in cybersecurity to an estimated USD 38.2 billion by 2026 from USD 8.8 billion in 2019, according to MarketsandMarkets.

Larger tech players continue to play a critical role in Al's development, thanks to their vast customer bases that churn out huge amounts of data every day. This provides the opportunity to test and enhance Al technologies. That said, startups are also helping fuel further innovation in Al. Total private investments in Al reached around USD 40 billion in 2018 and are expected to exceed that in 2019, according to CaplQ and Crunchbase. But while Al's potential technology has been firmly established, actual applications remain limited to a few areas. Al technology will continue to gain scale in coming years.

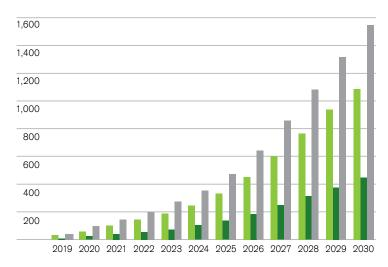
Al is leading to exciting innovations. For example, the UK-based startup Exscientia and the Japan-based pharma company Sumitomo Dainippon Pharma used Al algorithms to develop in about 12 months a drug molecule that could treat patients with obsessive-compulsive disorder. Typically, drugs can take more than 4.5 years to get to the trial phase. Exscientia is now working on potential drugs to treat cancer and heart disease, according to a BBC report. We would also expect Al application fields in viral outbreak modeling to emerge from the coronavirus pandemic. Oil companies like ExxonMobil and Royal Dutch Shell Plc are using Al in their exploration efforts. There are many examples that reflect the true potential of Al: solving real-world problems.

Virtual reality

New worlds bring new business opportunities

Virtual reality (VR) continues to make small inroads into the consumer electronics space, with improved experience on headsets in terms of weight, processing power and latency issues. Mixed-reality headsets (in which virtual objects are linked to the real world) have also been making slow but steady progress. Facebook recently reported that it sold nearly USD 5 million worth of content in its Oculus VR hardware and software store on Christmas day, a landmark that indicates that a larger ecosystem is in development. Innovation is also continuing, with Panasonic Corporation recently unveiling new VR eyeglasses that are smaller and do away with the uncomfortable head strap. As such, the market will continue to grow amid increased adoption in various industries, such as manufacturing, healthcare, retail and entertainment.

VR vs. AR Economic contributions from VR versus AR (in USD bn)





Source "Seeing is believing" 2019 report by PwC, Credit Suisse

These new technologies including VR, augmented reality (AR) and Al should be considered in terms of the larger potential economic change they bring about rather than their short-term impact, such as in the consumer devices market. In its "Seeing is believing" report from December 2019, PwC estimates that VR and AR have the potential to boost the global economy by USD 1.5 trillion by 2030, compared with a current estimated contribution of USD 46.4 billion. PwC predicts that in 2030, 23 million people will work with AR/VR, an increase from 824,000 jobs in 2019. The large-scale test case for remote-working during the coronavirus pandemic will likely accelerate this trend. These technologies offer benefits to businesses, including improved product development (speedier trainings, collaboration, testing and simulation of scenarios, etc.), enhanced workplace safety, lower costs and the development of new customer experiences.

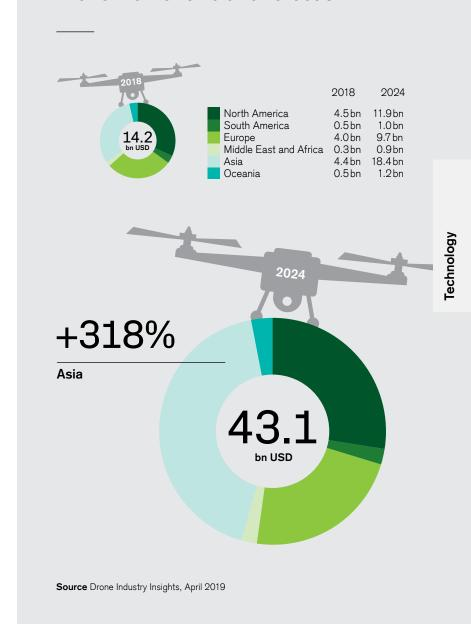
The AR space, in particular, is becoming more interesting. While VR has been more visible to date, AR could be twice as large a value creator in the long run with applications in both the consumer and enterprise space, according to PwC. Apple is enthusiastic about AR: Chief Executive Officer Tim Cook has said that "in a few years, we're not going to be able to imagine our lives without [AR]." New products feature hardware specifically designed for AR experiences. A suite of tools unveiled at the Apple Worldwide Developers Conference make the creation of ARKit apps easier than ever.

Industry 4.0

Robots master more tasks

More than 2.4 million industrial robots are currently operating in factories around the world, according to a report from the International Federation of Robotics (IFR). Though this number is slightly below the industry group's own 2016 prediction (2.6 million), the industrial robots market is still showing impressive growth. But there is room for further upside: the IFR's 2020 World Robotics Report shows that robot density in the manufacturing industry is 99 per 10,000 employees. Going forward, the rollout of 5G networks with increased data transmission capacity combined with local edge computing power will open up many more uses of robots, including unmanned vehicles and the automation of processes in manufacturing as well as non-industrial areas.

Drone market size and forecast



Drones crowd skies

Drones are no longer a "toy" and are quickly turning into a business tool. Given progress in software, cameras, sensors and edge computing technology, Drone Industry Insights expects the drone market to grow by a compound annual growth rate (CAGR) of 20.6% between 2018 and 2024 to USD 43 billion. More companies are exploring innovative drone-driven services. Indeed, the Federal Aviation Administration (FAA) said in its FAA Aerospace Forecast Fiscal Years 2019–2039 that the commercial drone market could triple in size by 2023. Companies in various sectors are exploring drone technology. For example, a UK-based telecom service operator has announced plans to partner with a Chinese drone company to build a drone delivery network in Germany.

Digital twins

Another interesting area that is at an inflection point is the "digital twin" market. According to a definition by GE, "digital twins are software representations of assets and processes that are used to understand, predict and optimize performance in order to achieve improved business outcomes." This pure software market is expected to grow to USD 35.8 billion in 2025 from USD 3.8 billion last year, according to a 2019 MarketsandMarkets report. Given progress in advanced communication interfaces, analytical technics (e.g., machine learning, AI) and higher flexibility of data storage (e.g., dynamic flash storage technology) companies are increasingly adopting digital twins in order to achieve operational efficiencies, cost savings and improved time-to-market and product designs.

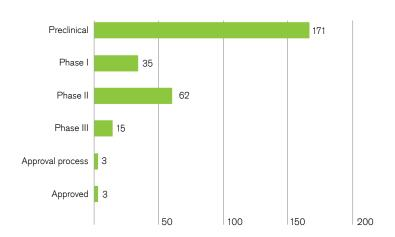
Healthtech

Beyond the doctor's office

The healthcare market is increasingly becoming an area of interest for large IT companies, which are approaching it in different ways. German software company SAP has announced an application targeted at senior citizens that combines input from multiple data sources, including wearables, sensors, and even voice assistance, into a single dashboard view. This solution helps predict risks, organize care, share visibility with the family, and provide independence to elderly people. Another example comes from the US startup firm Komodo Health. It collects anonymized data from patients and payers (insurers), capturing every interaction between patients and the US healthcare system. This provides improvement opportunities for the healthcare ecosystem. Other US technology companies - through their own organic business and acquisitions – are focusing on the mHealth (mobile health) sector and the monitoring and managing of individual health anytime, anywhere.

Hope in gene therapies

Viral gene therapy programs by pipeline stage



Source Biomedtracker | Informa Last data point: 19 February 2020

This is creating an explosion in personal health data, which consumers can share with their doctors (even in real-time using edge computing power in the future). According to Fortune Business Insights, the global wearable medical device market could grow by a CAGR of 24.7% to reach a size of USD 139.4 billion in 2026 from USD 24.6 billion in 2018. For now, this market is highly fragmented with different niche areas.

The more interesting healthtech area seems to be the diagnostic and gene therapeutics market, where the use of robots, big data and AI is opening many business options. While only a few gene therapies have so far received regulatory approval, there is a huge and increasing number of preclinical projects. The main beneficiaries and drivers of growth are specialized biotech firms and big healthcare companies. The latter are already adjusting their business cases to expand in the new growth areas through the acquisition of successful smaller companies or through investments in their own research. The coronavirus outbreak will also likely serve as a catalyst for the development of telemedicine services, as regulators become more supportive of such solutions, and health insurers less reluctant to cover them.

44

The healthcare market is increasingly becoming an area of interest for large IT companies.

Takeaways: Ones to watch

- Telecom equipment and semiconductor firms with strong exposure to the rollout of 5G networks and edge computing architecture, tower companies and construction firms that maintain and implement 5G networks, and local data transmission platforms.
- Software, IT services and semiconductor companies that are enablers for AI, VR, AR and industry automation processes.
- Internet platform providers that disrupt traditional businesses; for example in healthcare, media, advertising and agriculture.
- Companies in the healthcare sector that use technology to improve execution in areas such as diagnostics, sequencing, therapeutics, care delivery and the development of medical devices.

Silver economy

At the heart of the "Silver economy - Investing for population aging" Supertrend lies the projection that the world's senior population will double to more than two billion by 2050. This evolution is set to proceed regardless of the state of the world economy or political events, creating needs associated with an aging population in healthcare, insurance and funding solutions, and consumer and property markets. Looking ahead, a focus on emerging markets (EMs) makes sense, given that two-thirds of the incremental number of seniors will live in that group of countries, which remain underresourced in both healthcare provisioning and public and private insurance solutions.



Population aged 60+ by 2050 North Europe **America Latin America** and the Caribbean Asia Africa Oceania 50 mn 60+ in 2020 Incremental 50 mn 60+ by 2050 Source United Nations, Department of Economic and Social Affairs, Population Division (2019). "World Population Prospects 2019," Online Edition. Rev. 1, Medium Fertility Variant; Credit Suisse

Therapeutics and devices

Addressing aging

Healthcare remains the sector most pronouncedly affected by an aging population. The incidence of many chronic diseases increases with age, which is why a larger elderly population is linked to a disproportionate rise in healthcare expenditure. Based on the historical trajectory, healthcare costs can be expected to continue to rise at a rate several hundred basis points above GDP growth. This raises an important debate and requires solutions to contain healthcare costs amid such demographic developments. Technology can and will play a critical role in providing such solutions.

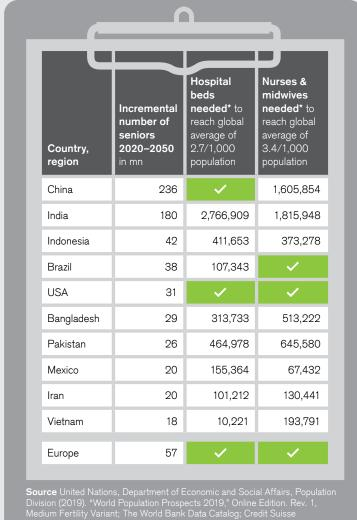
Medical progress should also provide more effective and affordable therapies for the diseases or disorders that come with age. Ideally, preventative intervention can avoid costly disease in the first place, e.g., lifestyle-related cardiovascular complications. However, this approach seems less effective with cancer, another leading cause of death that carried a cumulative healthcare burden in excess of USD 1.2 trillion in 2010, according to the World Health Organization. Unlike other cancer risk factors such as smoking and an unhealthy lifestyle, aging cannot be avoided. Next-generation technologies, such as antibody-drug conjugates and personalized cancer vaccines, are making great strides in clinical testing. Considering the industry's full oncology pipeline, it will be paramount that healthcare systems exploit the full savings potential from patent expiries through the development of generics as well as biosimilar products of biologic drugs, creating financial headway for innovation.

Regardless of indication, therapeutic area, or nature of intervention (drugs, disease, or other forms of therapy), a focus on valuecreating innovation or cost leadership is critical, as it alone ensures negotiating leverage for pharmaceutical, biotech and medtech companies in a world facing steepening healthcare costs. Transasia Bio-Medicals, for example, has become the number one supplier of in-vitro diagnostics in India through a strong focus on costs and profound understanding of local requirements, allowing the company to expand its model to other emerging markets as well as certain developed ones.

44

The world's senior population will double to more than two billion by 2050.

Hospital beds, nurses, midwives



^{*} as of today

Care and facilities

Breaking ground

An aging population – in conjunction with the age-related conditions and diseases that go with it - calls for dedicated care options and settings as well as facilities equipped to provide them. Today's senior cohort often live a healthier and more active life than earlier generations, which enables them to live independently for longer and they seek to maintain this lifestyle as long as possible. The one-size-fits-all retirement home option will no longer satisfy the diverse demands of this cohort. Builders and operators of dedicated senior housing concepts - spanning the full spectrum of the care continuum, from assisted living to intensive care - will therefore play a crucial role in satisfying demand. In order to conceptualize the sheer scale in terms of both demand and investment, we calculated the incremental hospital beds that would currently be required to lift the top ten countries (with the highest absolute increase in seniors) to the global average in terms of hospital beds per capita. The result – four million beds – may not sound like a significant investment at first glance. But consider that this number represents four times the number of US hospital beds or the equivalent of 10,000 mid-sized hospitals. Furthermore, this is merely the required investment today and it will only rise going forward as the senior population rapidly expands. Training new doctors and nurses to staff additional infrastructure will also increase costs. Any advances on this front, however, will help alleviate significant shortages across prominent EMs today and thereby contribute to social equity.

When it comes to care provisioning, managed care organizations (MCO) will also play an important role. These companies combine their deep understanding of risk factors, the healthcare environment and a wealth of data on historic care episodes and claims in order to guide patients to the most effective care setting, ideally before catastrophic (and costly) consequences and complications strike. For example, MCOs can identify early on those patients on a trajectory toward dialysis and transition them into dialysis care, avoiding a "crash" into dialysis through a serious and expensive medical emergency.

Health and life insurance

Pension pain point

With a growing senior population comes the need for funding solutions for both living expenses as well as healthcare expenditures. The latter, as mentioned before, can be substantial despite ongoing efforts to rein in healthcare costs. The fact that many of these countries that will add the highest absolute number of seniors between now and 2050 seem ill prepared to ensure the funding of their senior population is of concern. For an assessment, the Melbourne Mercer Global Pension Index is informative. The index awards most of these countries' pension systems a grade C or even D, highlighting the inadequacy of present systems. Even the USA appears to fall short of expectations, with the index awarding that country a C+. This seems consistent with a report from the Federal Reserve Bank of St. Louis that found that 35% of US households do not participate in a retirement plan. "For many American households, the total balances of their retirement accounts may not be sufficient to ensure a solid life in retirement,1" the report warned.

Part of the solution will come from shoring up pension systems through unpopular measures (e.g., increasing contributions, increasing taxes, and raising pension systems). However, it is also becoming increasingly clear that the private sector will also have a role to play. Against this backdrop, it makes sense that a German insurer bought a stake in a Chinese life insurer in 2019, and we expect more such transactions aimed particularly at companies operating in EMs. A similar trajectory can be expected with regard to the development of health insurance in EMs, given the similar underlying backdrop: under-penetration of insurance in EMs, and patients' needs to cover unexpected out-of-pocket healthcare costs in both developed markets and EMs.

Senior consumer choices

Big spenders

Despite the concerns mentioned earlier, seniors today are a powerful consumer group with high spending power, reflecting the accumulation of wealth over the course of their lives as well as the inheritances received closer to retirement age – another effect of increasing longevity. This significant spending power combined with ample free time makes the leisure and tourism sector a major potential beneficiary once coronavirus-related travel restrictions are lifted and activity rebounds. Additional industries that should benefit include personal care and beauty products and home automation manufacturers. Furthermore, some medical equipment and devices, such as prescription glasses or hearing aids, only receive patchy insurance coverage in most countries and thus usually feature high out-of-pocket expenditures for patients, making the decision to acquire them essentially a consumer choice.

Takeaways: Ones to watch

- Biopharmaceutical, medical technology and life sciences companies that address conditions affecting the elderly through innovative products such as immunotherapies or personalized cancer vaccines.
- Providers and operators of senior housing, dialysis clinics and other care facilities, as well as managed care organizations that can direct patients to the most efficient care setting.
- Health and life insurance companies, private wealth advisors and asset managers with strong pricing capabilities.
- Consumer companies focusing on basic needs as well as the more discretionary wishes of senior consumers, such as tourism companies, beauty product companies, or manufacturers of prescription glasses and hearing aids.

Millennials

Sustainability has been a key subtheme of the "Millennials' values" Supertrend since launch. Take food choices: while vegans remain a small minority in developed countries, Generation Y and Z are more likely to adopt a plant-based or vegetarian diet due to concerns about the environment and health. This cohort's evolving food preferences are influencing broader society, driving sales of meat and dairy alternatives. Now even well-known fast-foodchainsaretestingplant-based meat and hamburgers on their menus. Millennials are also taking the lead in other areas, including subscriptionbased services.



Sustainable business and investments

Responsible consumers square the circle


Sustainability is fast becoming a priority for companies, driven by Gen Y's and Z's climate change concerns and increasing spending power. While some shoppers still give little thought to the environment, the ranks of the responsible consumer are growing. When making purchases such as food or clothing, these consumers seek to minimize their environmental footprint, including through recycling. They do not want their bottles of shampoo ending up in the ocean. Posts containing the words recycling or "plastic-free" are trending on social media.

Companies are responding with innovative solutions, albeit on a limited scale for now. A leading sporting goods company, for example, sells shoes made from plastic trash from the ocean. Many apparel companies have introduced sustainable collections, including ethically sourced and recycled materials. The food, beverage and consumer care industries aim to use more recycled plastics in their packaging, and to use more packaging materials that can be recycled. Consumer goods companies are working with retailers to collect goods such as shoes, apparel, or soap bottles after their use, while waste management companies are developing machines to collect such items for recycling. Resale and rental platforms that extend the life of apparel, including designer dresses and purses, are being launched.

These many small steps are leading to the development of a larger circular economy in which companies design goods in a way that every part has value and can be recycled or reused. This stands in stark contrast to the current "take-make-waste" linear economy, as described by the Ellen MacArthur Foundation, a charity that is working with businesses, governments and academics to accelerate the transition to a circular economy that would reduce waste and carbon dioxide emissions. It is an immense challenge. The world burns or sends the equivalent of one garbage truck of textiles to a landfill every second, while the production and use of goods and food account for 45% of greenhouse gas emissions, according to the Ellen MacArthur Foundation. While the consumer goods sector is among the first to embark on this revolution, other industries including mining and construction will need to follow.

Circular economy

A circular economy is based on the principles of "designing out" waste and pollution by keeping products and materials in use.



Digital natives

Subscriptions rule

Besides closely monitoring their social media accounts, the daily habits of Gen Y and Gen Z include listening to music, streaming videos and gaming. Most of these activities are subscription-based, reflecting a long-term shift in consumer behavior toward subscription-based content, products and services.

Digital content consumption has been at the forefront of the move toward subscription-based models and has significantly benefited from this trend. The success of the music streaming business, which has reshaped the music industry in recent years, is one example. After 15 straight years of decline until 2014, the global music industry is growing again. The trend is equally strong in the video streaming industry, with a shift to direct-to-consumer subscriptions and a decline in US pay TV subscribers, where penetration of households is down from 84% in 2014 to 74% in 2019, according to the US Census Bureau and Credit Suisse estimates. Competition is picking up with top-tier tech players entering the subscription video streaming space.

In light of heightened regulation with regards to personal data, and with personal data better-protected within subscription models (e.g., credit card data is entered on one occasion and users can choose how their personal data is used), the adoption of subscription models should further accelerate and push beyond the music and video industries. For example, subscription models are making inroads with product and services companies: one large internet retailer provides preferential terms to its subscribers when they buy goods, which has led to an increase in the average basket size. More retailers are following in these steps. In addition, companies providing dating, ride hailing and other services also offer preferential terms or pricing for subscribers.

Millennials app world



Social media Online advertising accounts for 50% of media spend globally.

Video streaming Netflix penetration of US households amounts to 50%. Pay TV penetration is down from 84% in 2014 to 74% in 2019.

Music streaming Global (ex China) audio subscribers will double between 2018 and 2023.

Video gaming Game streaming subscribers are expected to grow over 40x in the next 10 years.

Ride-hailing Adoption had risen to 4% in the USA in 2018 of a total addressable market of USD 745 bn.

Brands app In 2019, Nike Direct (sales through own stores and own app) amounted to 32% of Nike brand sales.

Education online Proportion of Chinese K12 students paying for online tutoring is expected to soar from 2.9% in 2016 to 23.4% in 2020.

Food delivery The global consumer food services addressable market is estimated to be USD 795 bn.

Source Magna Global; Netflix; Newzoo; Frost & Sullivan; Credit Suisse

IoT and AI should further deepen the connection between subscription models and digital ecosystems, creating a circular economy for service applications. For example, consumers could receive a pair of shoes for an annual subscription fee and exchange them for a new pair the next year, or subscribers could receive an electronic device that is maintained and recycled by a servicing company.

Fun, health and leisure

Growing potential for plant protein

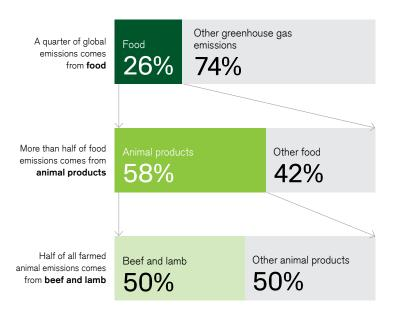
Millennials are mindful of greenhouse gas emissions and the impact they have on our planet. As health is another priority for this group, healthy and sustainable food is on the rise.

Critics are increasingly targeting meat as an issue for both the environment and human health. Meat production is responsible for 58% of food-related greenhouse gas emissions (see chart on the next page). Separately, the World Health Organization has classified processed meat as carcinogenic to humans, while a 2020 study published in the Jama Internal Medicine journal found that the consumption of processed meat, unprocessed red meat and poultry was "significantly" associated with cardiovascular disease.

A 2019 report commissioned by the leading medical journal The Lancet developed a "planetary health diet" that aims to improve human health, while ensuring environmentally sustainable food production for a future global population of 10 billion people. The report – a three-year collaboration between scientists in areas ranging from environmental sustainability, agriculture, political science and health – recommends cutting red meat and sugar consumption, increasing intake of fruits, vegetables and nuts, and adding plant protein to diets. The recommendations also include a shift toward enhanced biodiversity in terms of crops, sustainable expansion of agriculture, reduction of food waste in production and consumption, and stricter rules for protecting oceans. "Food is the single strongest lever to optimize human health and environmental sustainability on earth," according to the report from the EAT-Lancet Commission.

The environmental cost of food production

Proportion of total greenhouse gas emissions from food



Source Poore & Nemecek (2018), Danone, Credit Suisse

We are thus seeing the rise of meat and dairy alternatives. The plant-based protein market, helped by the development of increasingly tasty products, has huge potential. In the USA, for example, plant-based milk products account for 13% of the overall milk category, according to a 2019 report from the Plant Based Foods Association. While consumers in the USA and Europe are familiar with these products, the Asian market has yet to be conquered, which should lead to further strong growth. More recently, media attention has turned to plant-based meat options, such as burgers or sausages, and if we see a similar development as for dairy products, plant-based meat could conquer 10% of the meat market. Consumers are also pushing for food that is low in sugar and additives. In response, traditional food companies are investing in innovation to alleviate market share losses. Ingredients companies, which are bringing novel solutions to food manufacturers, are well-positioned to benefit from this trend.

44

Meat production is responsible for 58% of food-related greenhouse gas emissions.

Takeaways: Ones to watch

- Companies that score high in terms of environmental, social and governance (ESG) criteria and embrace sustainability as part of their strategy. We apply an ESG overlay to the entire stock selection.
- Companies exposed to digital native platforms (social media sites, e-commerce, internet services, streaming platforms).
- Companies exposed to fun, health and leisure (video gaming, eSports, Millennials' consumer brands).

Climate change

Global warming has caused major disruption in weather patterns, and extreme conditions appear to be becoming the new norm. The United Nations World Meteorological Organization estimates that if we do not change the way we consume and produce worldwide, global temperatures are likely to rise by 3-5°C by the end of 2100. In light of these prospects, governments around the world have stepped up efforts to fight climate change and embarked on energy transition strategies to achieve the targets established under the 2015 Paris Agreement.



Anthropogenic (man-made) greenhouse gas (GHG) emissions, i.e., carbon dioxide (CO₂) and methane, are the main contributor to global warming. Experts forecast a material increase in the incidence of severe floods, droughts, fires and storms, the greater the warming is. At 2.0°C of warming above pre-industrial levels, for instance, 37% of the global population could face at least one severe heat wave every five years, instead of 14% if warming is capped at 1.5°C, according to CarbonBrief. The recent economic shutdown caused by COVID-19 has reduced man-made GHG emissions substantially in certain regions, which clearly signals what can be achieved in the future.

Under the 2015 Paris Agreement, countries agreed that emissions needed "to peak as soon as possible" and said they would follow up with reductions in order to achieve carbon neutrality (balance between emissions and removals) between 2050 and 2100. Yet to put the world on course to reach this target, the International Energy Association (IEA) projects that CO₂ emissions would have to almost halve from around 39 gigatons (Gt) in 2017 to about 21 Gt by 2040. The biggest emission reductions will come from a shift from fossil fuels to renewable energy sources for electricity production, industrial activity and transportation, and/or less carbon-intensive technology, as well as less greenhouse gas-intensive agriculture and food production. Methane emissions from agricultural sources such as cattle or poultry, as well as oil and gas drilling sites, are even more potent than CO2, although their concentration and duration in the air is much lower than CO₂, according to a scientific study published by the Intergovernmental Panel on Climate Change (IPCC).

By 2018, 135 countries had adopted power regulatory policies, 70 had adopted transport regulatory policies, 44 had implemented carbon-pricing policies and 20 had put in place policies governing heating and cooling. Developed countries are at the forefront of CO₂ reduction commitments. The European Union (EU), for example, in December 2019 announced a Green New Deal for Europe with a commitment to become the first climate-neutral economy by 2050. While the implementation itself will pose substantial challenges for all countries involved, the cornerstones of the deal are to supply clean, affordable and secure energy; mobilize the industry for a clean and circular economy; accelerate the shift to sustainable and smart mobility; and design a fair, healthy and environmentally friendly food system.

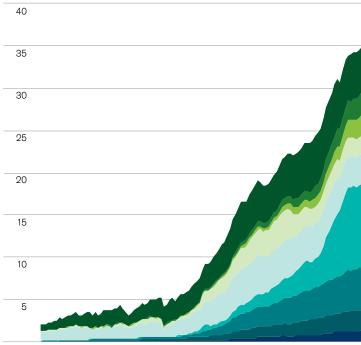
In the USA, although the current administration has pulled out of the Paris Agreement, many US states are taking the lead in the use of renewable energies. California, for example, aims to have 100% zero-carbon electricity by 2045 through a continued expansion of renewables such as hydro, solar, biomass and wind (60% of total electricity production is to come from renewables by 2030) and existing nuclear power as well as natural gas resources with carbon capture and storage.

In emerging markets (EMs), the balance between economic growth and decarbonization remains a challenge. China's rapid economic development in recent decades has turned the country into the largest CO2 emitter globally, according to the Global Carbon Project. Coal remains a key component of China's power generation in the shorter term, but the country is on track to achieve the renewable energy targets laid out in its 13th Five-Year Plan (2016–20), increasing the share of non-fossil fuel energy in total Chinese primary energy consumption to 15% by 2020 (2018: 14.3%) and to 20% by 2030, according to the IEA. A similar picture arises for India, where over 70% of power production still comes from coal, according to the IEA. Yet India is shifting aggressively to renewable energy, in particular solar energy. In 2015, the government announced a target of 175 gigawatts (GW) of renewable power capacity by 2022, 100 GW of which would come from solar energy. The country has since said it could exceed that target and reach 225 GW. India currently has over 80 GW of installed renewable energy capacity (large hydro not included).

We consequently focus on carbon-free electricity, sustainable transport, energy transition, sustainable agriculture and food in our new Supertrend.

Going in the wrong direction

Sum of annual CO₂ emissions (in billion tons)



1905 1915 1925 1935 1945 1955 1965 1975 1985 1995 2005 2015

United States
Middle East
India
Europe (other)
EU-28
China
Asia and Pacific (other)
Americas (other)
Africa

Source Our World in Data

Carbon-free electricity

Renewables power ahead

Within global energy demand, the IEA projects that demand for electricity generation will continue to grow strongly, at a compound annual growth rate (CAGR) of 2% from around 25,500 terawatt hours (TWh) in 2017 to over 40,000 TWh in 2040. Most of the growth will come from emerging markets, while growth in demand in developed markets (DMs) can be curtailed by a more efficient use of electricity. In its Sustainable Development Scenario (SDS), the IEA projects that efficiency gains will be necessary to cut the CAGR for global electricity demand to 1.6%, while a significant change in the fuel mix for power generation will also be required. According to the IEA, wind and solar will likely become the cheapest sources of electricity in many countries, as their cost is expected to continue to decline over the next 20 years. They are projected to provide nearly 40% of all electricity in 2040 (compared to 6% in 2017), according to the IEA. At the same time, the IEA projects in its 2019 World Energy Outlook that the global share of coal in power generation is forecast to decline from 39% in 2017 to 5.5% by 2040. Companies leading in renewable power generation, as well as electricity storage, will likely benefit from this shift. In addition to an increasing share of renewables, the IEA also estimates that the share of nuclear power generation will increase. EMs, in particular, will likely look to nuclear energy as a reliable and cost-competitive source of electricity to substitute base-load energy from coal and lignite power plants.

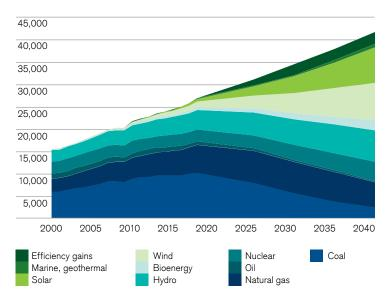
Sustainable transport

Going electric

Approximately 23% of global energy-related GHG emissions stem from the transport industry, which includes not only road and rail but also air and water transport. One important avenue to reduce carbon emissions in the transport sector is the electrification of engines. Another is to shift to more sustainable fuels and energy sources such as natural gas, biofuels and hydrogen. In a recent report, the IEA highlighted "unprecedented momentum" for hydrogen and said it can help to decarbonize long-haul transport, chemicals, as well as iron and steel, to provide an important reduction in global emissions. But at this stage, infrastructure investments as well as regulatory changes are needed to pave the way for expansion in these areas.

Unlocking the potential

World electricity production under the Sustainable Development Scenario (in TWh)



Source World Energy Outlook 2019, International Energy Agency

Potential improvements go beyond electric vehicles to include electrified air transport and cleaner sea freight transportation. Companies that offer low emissions and renewable energy solutions for the shipping industry will likely benefit from developments in this area. By installing marine solar power panels, for example, a vessel's emissions can be reduced by as much as 10%, according to a PBS article. Companies that enable switching from fossil fuels to biofuels in air and water transportation can help reduce CO₂ emissions by up to 90%, according to Good-Fuels. While security requirements in the aviation industry might be an entry barrier for now, the application to the shipping transportation industry is already available. Railroads remain the most environment friendly means of transportation, particularly for longer distances.

Oil and gas transition pioneers

Plan B for fossil fuels

Despite pressure on the energy sector, and coal in particular, demand for fossil fuels will likely remain high during the energy transition in the coming decades. How much oil and gas the world will need will depend on the speed with which governments pursue environmental policies to reduce carbon emissions. Different energy transition pathways lead to various oil demand scenarios and peak oil projections. In a world with limited oil demand under climate constraints, only the most cost-competitive oil supply options will be developed to meet demand.

In response to increasing pressure from both investors and the public, integrated oil companies (IOCs) have committed to lowering their GHG emissions by pursuing different strategies, such as complementing their traditional oil production and refining activities with investments in renewable power generation, producing cleaner transportation fuels, and investing in carbon capture. Net-zero CO₂ emissions have become the new yardstick for government policymakers across the world. The concept of net-zero emissions implies that all produced emissions must be removed by equivalent carbon-reduction measures that generate "negative emissions" in order to equalize the net carbon balance to zero. Among the IOCs, only Repsol aims to achieve net-zero

emissions by 2050. The biggest challenge for IOCs will be to transition to a renewable energy business that yields lower returns than traditional oil and gas projects, without jeopardizing share-holder returns and by supporting a shift from coal to gas. IOCs that can square the circle by cutting GHG emissions through investments in less profitable renewable energy projects, while maintaining attractive dividend yields for shareholders, will likely be the winners of the energy transition. Leaders in carbon-capture technology should benefit from capacity enhancements in less carbon-intensive fossil-based electricity production.

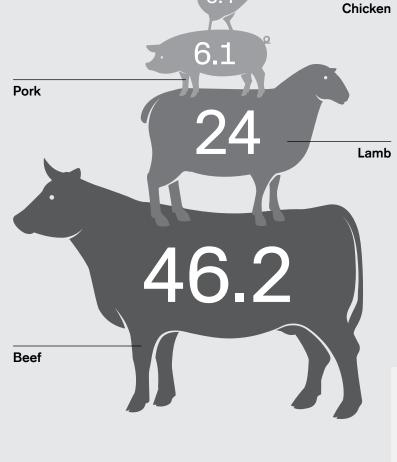
Agriculture and food

Harvesting innovation

The global food system is responsible for 25%–30% of global GHG emissions, according to the IPCC. Demand for food will only increase going forward as the global population is expected to reach 9.8 billion people in 2050 and 11.2 billion in 2100, according to the United Nations (UN).

New farming techniques relying on an increased use of technology are set to transform the industry in the years to come. Vertical farming, often combined with controlled-environment agriculture (CEA), reduces the use of land and increases the efficiency of single crops. However, vertical farming requires substantially more electricity to ensure light and temperature stability compared to a traditional greenhouse. CEA can optimize the use of water and energy as well as reduce land usage and labor costs, as it allows for an automated process and control from seeding to harvesting. Separately, gene-editing technologies can help increase the size of plants and make them more resistant to disease and drought. As such, they can further increase the efficiency of agriculture, both economically and environmentally, as they require less land and machinery for seeding, cultivating and harvesting. As agriculture improves land usage, reforestation can take place concurrently.

Comparison of emissions CO₂ equivalents per kg meat 6.1



Climate change

Source Food and Agriculture Organization of the United Nations (FAO)

From a consumer perspective, humans are increasingly reducing food waste and adapting their dietary habits. Plant-based diets can not only positively impact long-term health, but also can help further reduce GHG emissions. According to statistics from the UN's Food and Agricultural Organization (FAO), 1 kg of beef meat results in emissions of 46.2 kg CO $_2$ equivalents, compared with 5.4 kg of CO $_2$ equivalents for chicken. Companies leading the charge toward more sustainable agriculture and food production will likely benefit from the combination of rising global food needs coupled with emerging food trends.

44

If we do not change the way we consume and produce worldwide, global temperatures are likely to rise by 3-5°C by the end of 2100.

Takeaways: Ones to watch

- Companies leading in renewables (wind, solar, water, etc.) and other CO₂-free (i.e., nuclear) power generation and electricity-storage technology providers.
- Integrated oil and gas companies that can square the circle by cutting GHG emissions through investments in renewable energy projects while maintaining dividend yields. Carbon-capture technology companies amid capacity enhancements in less carbon-intensive fossil fuel-based electricity production.
- Automobile manufacturers offering electric vehicles and companies offering sustainable fuels such as biofuels, hydrogen, or other technologies. Transport companies with a strong commitment to CO₂ reduction, and the railroad industry overall.
- Companies providing vertical farming technology, gene editing technology providers, as well as controlledenvironment-agriculture technology providers that can enhance agricultural efficiency. Low GHG emission meat processors and plant-based food product providers.

References

Anxious societies

- ¹ Credit Suisse Progress Barometer 2019/2020 (January 2020)
- ² OECD (1.5.2019), Under Pressure: The Squeezed Middle Class
- World Economic Forum (June 2019), Making Affordable Housing in Cities
- ⁴ WHO (2019), Global Spending on Health, A World in Transition
- ⁵ WHO (2019), Global Spending on Health, A World in Transition
- ⁶ U.S. Food & Drug Administration (2018), Generic Drugs: Questions & Answers
- ⁷ McKinsey (May 2019), The Era of Exponential Improvement in Healthcare
- ⁸ G-30 (November 2019), Fixing the Pensions Crisis
- McKinsey Global Institute (2017), Jobs Lost, Jobs Gained: Workforce transitions in a time of automation
- International Labour Organization (ILO) (2018), World Employment Social Outlook 2018: Greening with Jobs
- ¹¹ International Labour Organization (ILO) (2019), Work for a Brighter Future
- ¹² UNHCR. Figures at a Glance
- ¹³ Global Preparedness Monitoring Board (19.10.2019), A World at Risk
- 14 State of California Department of Justice. California Consumer Privacy Act (CCPA)

Infrastructure

- Global Listed Infrastructure Organisation Journal Issue 6, p. 78
- ² Global Listed Infrastructure Organisation Journal Issue 5, pp. 16–17
- 3 2019-11-16_FT_Mexico banks on USD 43 bn infrastructure plan to build growth
- World Economic Forum_The Global Competitiveness Report 2019, p. 463
- ⁵ 2020-01-25_The Economist_Build, Build, Build
- ⁶ Based on own calculations from IEA World Energy Outlook 2019
- Based on own calculations from IEA World Energy Outlook 2019
- ⁸ Global Listed Infrastructure Organisation Journal Issue 6, p. 35

Silver economy

https://www.stlouisfed.org/publications/regional-economist/ first-quarter-2018/many-americans-still-lack-retirement-savings

Disclaimer

Risk warning

Every investment involves risk, especially with regard to fluctuations in value and return. If an investment is denominated in a currency other than your base currency, changes in the rate of exchange may have an adverse effect on value, price or income.

For a discussion of the risks of investing in the securities mentioned in this document, please refer to the following Internet link: https://investment.credit-suisse.com/gr/riskdisclosure/

This document may include information on investments that involve special risks. You should seek the advice of your independent financial advisor prior to taking any investment decisions based on this document or for any necessary explanation of its contents. Further information is also available in the information brochure "Special Risks in Securities Trading" available from the Swiss Bankers Association.

Past performance is not an indicator of future performance. Performance can be affected by commissions, fees or other charges as well as exchange rate fluctuations.

Financial market risks

Historical returns and financial market scenarios are no reliable indicators of future performance. The price and value of investments mentioned and any income that might accrue could fall or rise or fluctuate. Past performance is not a guide to future performance. If an investment is denominated in a currency other than your base currency, changes in the rate of exchange may have an adverse effect on value, price or income. You should consult with such advisor(s) as you consider necessary to assist you in making these determinations.

Investments may have no public market or only a restricted secondary market. Where a secondary market exists, it is not possible to predict the price at which investments will trade in the market or whether such market will be liquid or illiquid.

Emerging markets

Where this document relates to emerging markets, you should be aware that there are uncertainties and risks associated with investments and transactions in various types of investments of, or related or linked to, issuers and obligors incorporated, based or principally engaged in business in emerging markets countries. Investments related to emerging markets countries may be considered speculative, and their prices will be much more volatile than those in the more developed countries of the world. Investments in emerging markets investments should be made only by sophisticated investors or experienced professionals who have independent knowledge of the relevant markets, are able to consider and weigh the various risks presented by such investments, and have the financial resources necessary to bear the substantial risk of loss of investment in such investments. It is your responsibility to manage the risks which arise as a result of investing in emerging markets investments and the allocation of assets in your portfolio. You should seek advice from your own advisers with regard to the various risks and factors to be considered when investing in an emerging markets investment.

Alternative investments

Hedge funds are not subject to the numerous investor protection regulations that apply to regulated authorized collective investments and hedge fund managers are largely unregulated. Hedge funds are not limited to any particular investment discipline or trading strategy, and seek to profit in all kinds of markets by using leverage, derivatives, and complex speculative investment strategies that may increase the risk of investment loss.

Commodity transactions carry a high degree of risk, including the loss of the entire investment, and may not be suitable for many private investors. The performance of such investments depends on unpredictable factors such as natural catastrophes, climate influences, hauling capacities, political unrest, seasonal fluctuations and strong influences of rolling-forward, particularly in futures and indices.

Investors in real estate are exposed to liquidity, foreign currency and other risks, including cyclical risk, rental and local market risk as well as environmental risk, and changes to the legal situation.

Private Equity

Private Equity (hereafter "PE") means private equity capital investment in companies that are not traded publicly (i.e. are not listed on a stock exchange), they are complex, usually illiquid and long-lasting. Investments in a PE fund generally involve a significant degree of financial and/or business risk. Investments in private equity funds are not principal-protected nor guaranteed. Investors will be required to meet capital calls of investments over an extended period of time. Failure to do so may traditionally result in the forfeiture of a portion or the entirety of the capital account, forego any future income or gains on investments made prior to such default and among other things, lose any rights to participate in future investments or forced to sell their investments at a very low price, much lower than secondary market valuations. Companies or funds may be highly leveraged and therefore may be more sensitive to adverse business and/or financial developments or economic factors. Such investments may face intense competition, changing business or economic conditions or other developments that may adversely affect their performance.

Interest rate and credit risks

The retention of value of a bond is dependent on the creditworthiness of the Issuer and/or Guarantor (as applicable), which may change over the term of the bond. In the event of default by the Issuer and/or Guarantor of the bond, the bond or any income derived from it is not guaranteed and you may get back none of, or less than, what was originally invested.

Global Disclaimer/Important Information

This document is not directed to, or intended for distribution to or use by, any person or entity who is a citizen or resident of or located in any locality, state, country or other jurisdiction where such distribution, publication, availability or use would be contrary to law or regulation or which would subject CS to any registration or licensing requirement within such jurisdiction.

References in this document to CS include Credit Suisse AG, the Swiss bank, its subsidiaries and affiliates. For more information on our structure, please use the following link: http://www.credit-suisse.com

NO DISTRIBUTION, SOLICITATION, OR ADVICE: This document is provided for information and illustrative purposes and is intended for your use only. It is not a solicitation, offer or recommendation to buy or sell any security or other financial instrument. Any information including facts, opinions or guotations, may be condensed or summarized and is expressed as of the date of writing. The information contained in this document has been provided as a general market commentary only and does not constitute any form of regulated research, financial advice, legal, tax or other regulated service. It does not take into account the financial objectives, situation or needs of any persons, which are necessary considerations before making any investment decision. You should seek the advice of your independent financial advisor prior to taking any investment decisions based on this document or for any necessary explanation of its contents. This document is intended only to provide observations and views of CS at the date of writing, regardless of the date on which you receive or access the information. Observations and views contained in this document may be different from those expressed by other Departments at CS and may change at any time without notice and with no obligation to update. CS is under no obligation to ensure that such updates are brought to your attention. FORECASTS & ESTIMATES: Past performance should not be taken as an indication or guarantee of future performance, and no representation or warranty, express or implied, is made regarding future performance. To the extent that this document contains statements about future performance, such statements are forward looking and subject to a number of risks and uncertainties. Unless indicated to the contrary, all figures are unaudited. All valuations mentioned herein are subject to CS valuation policies and procedures. CONFLICTS: CS reserves the right to remedy any errors that may be present in this document. CS, its affiliates and/or their employees may have a position or holding, or other material interest or effect transactions in any securities mentioned or options thereon, or other investments related thereto and from time to time may add to or dispose of such investments. CS may be providing, or have provided within the previous 12 months, significant advice or investment services in relation to the investments listed in this document or a related investment to any company or issuer mentioned. Some investments referred to in this document will be offered by a single entity or an associate of CS or CS may be the only market maker in such investments. CS is involved in many businesses that relate to companies mentioned in this document. These businesses include specialized trading, risk arbitrage, market making, and other proprietary trading.

TAX: Nothing in this document constitutes investment, legal, accounting or tax advice. CS does not advise on the tax consequences of investments and you are advised to contact an independent tax advisor. The levels and basis of taxation are dependent on individual circumstances and are subject to change. SOURCES: Information and opinions presented in this document have been obtained or derived from sources which in the opinion of CS are reliable, but CS makes no representation as to their accuracy or completeness. CS accepts no liability for a loss arising from the use of this document. WEBSITES: This document may provide the addresses of, or contain hyperlinks to, websites. Except to the extent to which the document refers to website material of CS, CS has not reviewed the linked site and takes no responsibility for the content contained therein. Such address or hyperlink (including addresses or hyperlinks to CS's own website material) is provided solely for your convenience and information and the content of the linked site does not in any way form part of this document. Accessing such website or following such link through this document or CS's website shall be at your own risk. The following should also be stated on the email sending out the material: DATA PRIVACY: Your Personal Data will be processed in accordance with the Credit Suisse privacy statement accessible at your domicile through the official Credit Suisse website https://www.credit-suisse.com. In order to provide you with marketing materials concerning our products and services, Credit Suisse Group AG and its subsidiaries may process your basic Personal Data (i.e. contact details such as name, e-mail address) until you notify us that you no longer wish to receive them. You can opt-out from receiving these materials at any time by informing your Relationship Manager.

Distributing entities

Except as otherwise specified herein, this report is distributed by Credit Suisse AG, a Swiss bank, authorized and regulated by the Swiss Financial Market Supervisory Authority. Austria: This report is distributed by CRE-DIT SUISSE (LÚXEMBOURG) S.A. Zweigniederlassung Österreich (the "Austria branch") which is a branch of CREDIT SUISSE (LUXEMBOURG) S.A., a duly authorized credit institution in the Grand Duchy of Luxembourg with registered address 5, rue Jean Monnet, L-2180 Luxembourg. The Austria branch is subject to the prudential supervision of the Luxembourg supervisory authority, the Commission de Surveillance du Secteur Financier (CSSF), 283, route d'Arlon, L-2991 Luxembourg, Grand Duchy of Luxembourg, as well as of the Austrian supervisory authority, the Financial Market Authority (FMA), Otto-Wagner Platz 5, A-1090 Vienna, Austria. Bahrain: This report is distributed by Credit Suisse AG, Bahrain Branch, authorized and regulated by the Central Bank of Bahrain (CBB) as an Investment Business Firm Category 2. Related financial services or products are only made available to professional clients and Accredited Investors, as defined by the CBB, and are not intended for any other persons. The Central Bank of Bahrain has not reviewed, nor has it approved, this document or the marketing of any investment vehicle referred to herein in the Kingdom of Bahrain and is not responsible for the performance of any such investment vehicle. Credit Suisse AG, Bahrain Branch, a branch of Credit Suisse AG, Zurich/Switzerland, is located at Level 21-22, East Tower, Bahrain World Trade Centre, Manama, Kingdom of Bahrain. DIFC: This information is being distributed by Credit Suisse AG (DIFC Branch). Credit Suisse AG (DIFC Branch) is licensed and regulated by the Dubai Financial Services Authority ("DFSA"). Related financial services or products are only made available to Professional Clients or Market Counterparties, as defined by the DFSA, and are not intended for any other persons. Credit Suisse AG (DIFC Branch) is located on Level 9 East, The Gate Building, DIFC, Dubai, United Arab Emirates. France: This report is distributed by Credit Suisse (Luxembourg) S.A. Succursale en France (the "France branch") which is a branch of Credit Suisse (Luxembourg) S.A., a duly authorized credit institution in the Grand Duchy of Luxembourg with registered address 5, rue Jean Monnet, L-2180 Luxembourg. The France branch is subject to the prudential supervision of the Luxembourg supervisory authority, the Commission de Surveillance du Secteur Financier (CSSF), and of the French supervisory authority, the Autorité de Contrôle Prudentiel et de Résolution (ACPR) and of the Autorité des Marchés Financiers. Germany: This report is distributed by Credit Suisse (Deutschland) Aktiengesellschaft regulated by the Bundesanstalt für Finanzdienstleistungsaufsicht ("BaFin"). Guernsey: This report is distributed by Credit Suisse AG Guernsey Branch, a branch of Credit Suisse AG (incorporated in the Canton of Zurich), with its place of business at Helvetia Court, Les Echelons, South Esplanade, St Peter Port, Guernsey, Credit Suisse AG Guernsey Branch is wholly owned by Credit Suisse AG and is regulated by the Guernsey Financial Services Commission. Copies of the latest audited accounts are available on request.

India: This report is distributed by Credit Suisse Securities (India) Private Limited (CIN no. U67120M-H1996PTC104392) regulated by the Securities and Exchange Board of India as Research Analyst (registration no. INH 000001030), as Portfolio Manager (registration no. INP000002478) and as Stock Broker (registration no. INZ000248233), having registered address at 9th Floor, Ceejay House, Dr. Annie Besant Road, Worli, Mumbai – 400 018, India, T- +91-22 6777 3777, Italy: This report is distributed in Italy by Credit Suisse (Italy) S.p.A., a bank incorporated and registered under Italian law subject to the supervision and control of Banca d'Italia and CONSOB. Lebanon: This report is distributed by Credit Suisse (Lebanon) Finance SAL ("CSLF"), a financial institution incorporated in Lebanon and regulated by the Central Bank of Lebanon ("CBL") with a financial institution license number 42. Credit Suisse (Lebanon) Finance SAL is subject to the CBL's laws and regulations as well as the laws and decisions of the Capital Markets Authority of Lebanon ("CMA"). CSLF is a subsidiary of Credit Suisse AG and part of the Credit Suisse Group (CS). The CMA does not accept any responsibility for the content of the information included in this report, including the accuracy or completeness of such information. The liability for the content of this report lies with the issuer, its directors and other persons, such as experts, whose opinions are included in the report with their consent. The CMA has also not assessed the suitability of the investment for any particular investor or type of investor. Investments in financial markets may involve a high degree of complexity and risk and may not be suitable to all investors. The suitability assessment performed by CSLF with respect to this investment will be undertaken based on information that the investor would have provided to CSLF and in accordance with Credit Suisse internal policies and processes. It is understood that the English language will be used in all communication and documentation provided by CS and/or CSLF. By accepting to invest in the product, the investor confirms that he has no objection to the use of the English language. Luxembourg: This report is distributed by Credit Suisse (Luxembourg) S.A., a duly authorized credit institution in the Grand Duchy of Luxembourg with registered address 5, rue Jean Monnet. L-2180 Luxembourg. Credit Suisse (Luxembourg) S.A. is subject to the prudential supervision of the Luxembourg supervisory authority, the Commission de Surveillance du Secteur Financier (CSSF). Mexico: Banco Credit Suisse (México), S.A., Institución de Banca Múltiple, Grupo Financiero Credit Suisse (México) and C. Suisse Asesoría México. S.A. de C.V. ("Credit Suisse Mexico"). This document is elaborated for information purposes only and does not constitute a recommendation, advice or an invitation to execute any operation and does not replace direct communication with your relationship manager at Credit Suisse Mexico before the execution of any investment. The people who elaborated this document do not receive payment or compensation from any entity of the Credit Suisse Group other than the one employing them. The prospectuses, offering documentation, term sheets, investment regimes, annual reports and periodical financial information contained useful information for investors. Such documents can be obtained without any cost, directly from the issuer of securities and investment fund managers or at the securities and stock market web page, as well as from your relationship manager at Credit Suisse Mexico. The information herein does not substitutes the Account Statements, the INFORME DE OPERACIONES or/and confirmations you receive from Credit Suisse Mexico pursuant to the General Rules applicable to financial institutions and other persons that provide investment services. C. Suisse Asesoría México, S.A. de C.V., is an investment advisor duly incorporated under the Securities Market Law ("LMV") and is registered before the National Banking and Securities Commission ("CNBV") under folio number 30070 and therefore is not a bank, is not authorized to receive deposits nor to custody any securities, is not part of Grupo Financiero Credit Suisse (México), S.A. de C.V.. Under the provisions of the LMV, C. Suisse Asesoría México, S.A. de C.V. is not an independent investment advisor pursuant to its relationship with Credit Suisse AG, a foreign financial institution, and its indirect relationship with Grupo Financiero Credit Suisse (Mexico), S.A. de C.V. The people who produced this document do not receive payment or compensation from any entity of the Credit Suisse Group other than the one employing them. Netherlands: This report is distributed by Credit Suisse (Luxembourg) S.A., Netherlands Branch (the "Netherlands branch") which is a branch of Credit Suisse (Luxembourg) S.A., a duly authorized credit institution in the Grand Duchy of Luxembourg with registered address 5, rue Jean Monnet, L-2180 Luxembourg. The Netherlands branch is subject to the prudential supervision of the Luxembourg supervisory authority, the Commission de Surveillance du Secteur Financier (CSSF), and of the Dutch supervisory authority, De Nederlansche Bank (DNB), and of the Dutch market supervisor, the Autoriteit Financiële Markten (AFM).

Portugal: This report is distributed by Credit Suisse (Luxembourg) S.A., Sucursal em Portugal (the "Portugal branch") which is a branch of Credit Suisse (Luxembourg) S.A., a duly authorized credit institution in the Grand Duchy of Luxembourg with registered address 5, rue Jean Monnet, L-2180 Luxembourg. The Portugal branch is subject to the prudential supervision of the Luxembourg supervisory authority, the Commission de Surveillance du Secteur Financier (CSSF), and of the Portuguese supervisory authority, the Comissão do Mercado dos Valores Mobiliários (CMVM). Qatar: This information has been distributed by Credit Suisse (Qatar) L.L.C., which is duly authorized and regulated by the Qatar Financial Centre Regulatory Authority (QFCRA) under QFC License No. 00005. All related financial products or services will only be available to Business Customers or Market Counterparties (as defined by the QFCRA), including individuals, who have opted to be classified as a Business Customer, with net assets in excess of QR 4 million, and who have sufficient financial knowledge, experience and understanding to participate in such products and/or services. Therefore this information must not be delivered to, or relied on by, any other type of individual. Saudi Arabia: This information is being distributed by Credit Suisse Saudi Arabia (ĆR Number 1010228645), duly licensed and regulated by the Saudi Arabian Capital Market Authority pursuant to License Number 08104-37 dated 23/03/1429H corresponding to 21/03/2008AD. Credit Suisse Saudi Arabia's principal place of business is at King Fahad Road, Hay Al Mhamadiya, 12361-6858 Riyadh, Saudi Arabia. Website: https://www.credit-suisse.com/sa. South Africa: This information is being distributed by Credit Suisse AG which is registered as a financial services provider with the Financial Sector Conduct Authority in South Africa with FSP number 9788 and/or by Credit Suisse (UK) Limited which is registered as a financial services provider with the Financial Sector Conduct Authority in South Africa with FSP number 48779. Spain: This report is distributed in Spain by Credit Suisse AG, Sucursal en España, legal entity registered at Comisión Nacional del Mercado de Valores. Turkey: The investment information, comments and recommendations contained herein are not within the scope of investment advisory activity. The investment advisory services are provided by the authorized institutions to the persons in a customized manner taking into account the risk and return preferences of the persons. Whereas, the comments and advices included herein are of general nature. Therefore recommendations may not be suitable for your financial status or risk and yield preferences. For this reason, making an investment decision only by relying on the information given herein may not give rise to results that fit your expectations. This report is distributed by Credit Suisse Istanbul Menkul Degerler Anonim Sirketi, regulated by the Capital Markets Board of Turkey, with its registered address at Levazim Mahallesi, Koru Sokak No. 2 Zorlu Center Terasevler No. 61 34340 Besiktas/Istanbul-Turkey. United Kingdom: This material is distributed by Credit Suisse (UK) Limited. Credit Suisse (UK) Limited, is authorized by the Prudential Regulation Authority and regulated by the Financial Conduct Authority and the Prudential Regulation Authority. Where this material is distributed into the United Kingdom by an offshore entity not exempted under the Financial Services and Markets Act 2000 (Financial Promotion) Order 2005 the following will apply: To the extent communicated in the United Kingdom ("UK") or capable of having an effect in the UK, this document constitutes a financial promotion which has been approved by Credit Suisse (UK) Limited which is authorized by the Prudential Regulation Authority and regulated by the Financial Conduct Authority and the Prudential Regulation Authority for the conduct of investment business in the UK. The registered address of Credit Suisse (UK) Limited is Five Cabot Square, London, E14 4QR. Please note that the rules under the UK's Financial Services and Markets Act 2000 relating to the protection of retail clients will not be applicable to you and that any potential compensation made available to "eligible claimants" under the UK's Financial Services Compensation Scheme will also not be available to you. Tax treatment depends on the individual circumstances of each client and may be subject to changes in future.

UNITED STATES: NEITHER THIS REPORT OR ANY COPY THEREOF MAY BE SENT, TAKEN INTO OR DISTRIBUTED IN THE UNITED STATES OR TO ANY US PERSON (within the meaning of Regulation S under the US Securities Act of 1933, as amended).

This report may not be reproduced either in whole or in part, without the written permission of Credit Suisse. Copyright © 2020 Credit Suisse Group AG and/or its affiliates. All rights reserved.

20C013A_Supertrends booklet

Imprint

Editor-in-chief

Dr. Nannette Hechler-Fayd'herbe

Authors

Daniel Rupli
Reto Hess
Jens Zimmermann
Uwe Neumann
Lorenzo Biasio
Julie Saussier

Editorial support

Catherine McLean Trachsler Christa Jenni Christine Mumenthaler Flurina Krähenbühl Katharina Schlatter Joseph Antony

Product management

Camilla Damm Leuzinger Claudia Biri Serhat Günes

Contributors

Rizwan Siddiqui Dhaval Sangoi Madhu Appissa Manas Panda Nandeep Karande Dinoj Dwararaj Fabian Schurter

Design concept

© LINE Communications AG

Editorial deadline

15 April 2020

More information

credit-suisse.com/supertrends



CREDIT SUISSE AG

P.O. Box 8070 Zurich, Switzerland **credit-suisse.com**

